

GBJ15005 THRU GBJ1510

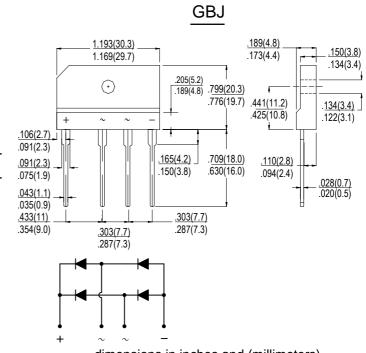
SINGLE PHASE 15.0AMP GLASS PASSIVATED BRIDGE RECTIFIER

Features

- Glass passivated die construction
- Low forward voltage drop
- High current capability
- High surge current capability
- Plastic material-UL flammability 94V-0

Mechanical Data

- Case: Molded plastic, GBJ
- Terminals: Plated Leads Solderable per MIL-STD-202, Method 208
- Polarity: As Marked on Case
- Mounting Position: Any
- Marking: Type Number
- Lead Free: For RoHS / Lead Free Version



dimensions in inches and (millimeters)

Maximum Ratings and Electrical Characteristics

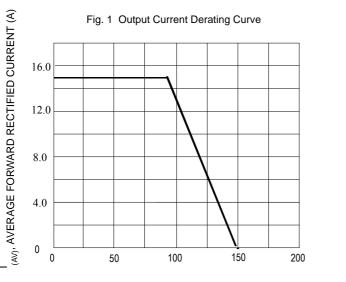
Rating at 25° C ambient temperature unless otherwise specified. Single Phase, half wave, 60Hz, resistive or inductive load. For capacitive load, derate current by 20%.

TYPE NUMBER	SYMBOL	GBJ 15005	GBJ 1501	GBJ 1502	GBJ 1504	GBJ 1506	GBJ 1508	GBJ 1510	UNITS
Peak Repetitive Reverse Voltage Working Peak Reverse Voltage	Vrrm Vrwm	50	100	200	400	600	800	1000	V
DC Blocking Voltage	VDC								
RMS Reverse Voltage	VRMS	35	70	140	280	420	560	700	V
Average Rectified Output Current (Note 1)@T _c =90°C	IF(AV)	15.0							А
Non-Repetitive Peak Forward Surge Current 8.3ms Single half sine-wave superimposed on rated load (JEDEC Method)	Ігѕм	300							А
I ² t Rating for Fusing (t < 8.3ms)	l²t	373.5						A ² s	
Forward Voltage per element @IF=7.5A @IF=15A	Vfm	1.0 1.1							V
Peak Reverse Current @TJ =25 ℃ At Rated DC Blocking Voltage @TJ =125 ℃	lr	5.0 200							uA
Dielectric Strength	Vids	2500							V
The proposed installation torque Max torque	Tor	5.0 8.0							Kgf.cm
Typical Junction Capacitance (Note 2)	CJ	75							pF
Between junction and ambient, Without heatsink	Reja	12							°C/W
Between junction and case, With heatsink	Rejc	1.5							
Operating and Storage Temperature Range	TJ,TSTG	-55to+150							°C

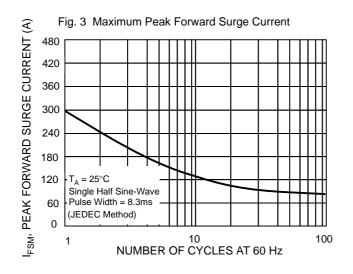
Note: 1. Unit case mounted on aluminum piate heatsink

2. Measured at 1.0 MHz and applied reverse voltage of 4.0V D.C..

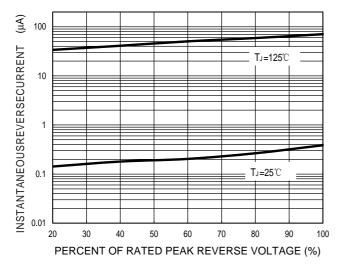


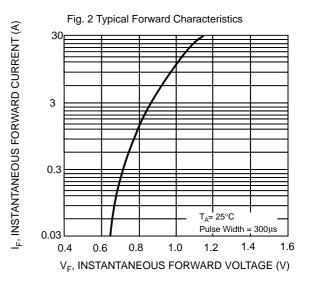


 T_C , CASE TEMPERATURE(°C)

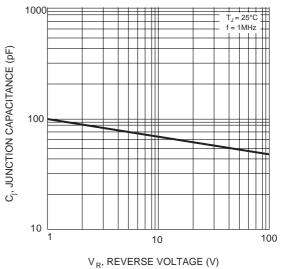














Important Notice and Disclaimer

- Reproducing and modifying information of the document is prohibited without permission from XINNUO
- •XINNUOreserves the right to make changes to this document and its products and specifications at any time without notice. Customers should obtain and confirm the latest product information and specifications before final design, purchase or use.
- •XINNUOdisclaims any and all liability arising out of the application or use of any product including damages incidentally and consequentially occurred.
- XINNUO does not assume any and all implied warranties, including warranties of fitness for particular purpose, non-infringement and merchantability.
- Applications shown on the here in document are examples of standard use and operation. Customers are responsible in comprehending the suitable use in particular applications.

XINNUO makes no representation or warranty that such applications will be suitable for the specified use without further testing or modification.

- The products shown here in are not designed and authorized for equipments requiring high level of reliability or relating to human life and for any applications concerning life-saving or life-sustaining, such as medical instruments, transportation equipment, aerospace machinery et cetera. Customers using or selling these products for use in such applications do so at their own ris k andagree to fully indemnifyXINNUOfor any damages resulting from such improper use or sale.
- Since XINNUO uses lot number as the tracking base, please provide the lot number for tracking when complaining.